cambridge, ma 1 8 2 6

MASS AVE

1840 MASS AVE

MASSACHUSETTS AVENUE

Porter Square MBTA & Commuter Rail Station

1826 1ASS AVE

SOMERVILLE AVENUE

PORTER SQUARE GALLERIA

> PORTER SQUARE SHOPPING CENTER

20+ Shops, Eateries & Services



EXECUTIVE SUMMARY

Cushman & Wakefield's Multi-Family Advisory Group is pleased to present the opportunity to acquire both 1826 & 1840 Massachusetts Avenue, two prime development parcels, totaling more than 25,000+ square feet of land area. The parcels, which are separated by Mt. Vernon Street, are located in the heart of Cambridge, Massachusetts, and provide more than 300 ft of highly visible prime frontage along Massachusetts Avenue. 1826 & 1840 Massachusetts Avenue are ideally positioned directly across the street of the MBTA Redline - Porter Square Station.

The parcels are situated in one of the most highly desirable metro areas in the nation with unmatched access to many of the world's top colleges and universities, technology, and bio-technology employers and many of the region's premier shopping and dining amenities.

The prime transit-oriented location provides immediate rapid transit access to the area's renowned medical, academic, and healthcare institutions in under 10 minutes, such as Harvard University, Massachusetts Institute of Technology, Kendall Square, and Massachusetts General Hospital, all of which have dedicated Stations along the Red Line route.

These parcels present an extremely rare opportunity for significant new development in an extremely high barrier to entry market.

PROCESS & PRICING

1826 & 1840 Massachusetts Avenue are offered on an "as-is" basis and without a formal asking price. Upon receipt of a signed confidentiality agreement, gualified investors will be provided with due diligence materials. Once investors have had an opportunity to review the offering materials and tour the property, C&W will schedule a "Call for Offers".

Investors are invited to submit bids for both properties as a portfolio or on individual parcels. For more information on the properties and to sign the confidentiality agreement, please visit: multifamily.cushwake.com/TMS/Listings/MassAve

The information contained in this communication is strictly confidential. This information has been obtained from sources believed to be reliable but has not been verified. No warranty or representation, express or implied, is made as to the condition of the property (or properties) referenced herein or as to the accuracy or completeness of the information contained herein, and same is submitted subject to errors, omissions, change of price, rental or other conditions, withdrawal without notice, and to any special listing conditions imposed by the property owner(s). Any projections, opinions or estimates are subject to uncertainty and do not signify current or future property performance.

Transit Times

North Station

Harvard Sq 4 minutes Central Sq 11 minutes Kendall/MIT 14 minutes 13 minutes

1826 N

Porter Square MBTA & **Commuter Rail Station**

Porter Square Snapshots



Walk Score 98 Bike Score 97



Less than 200 ft from Porter Sq Station



Population .5 Mile Radius 12,997 1 Mile Radius 46,601



Household Income: .5 Mile Radius \$131,857 1 Mile Radius \$116,482

MASS AVE

10 9

1840 MASS AVE



INVESTMENT HIGHLIGHTS



TRANSIT ORIENTED

1826 & 1840 Massachusetts Avenue are strategically located steps away from the Porter Square MBTA station, providing ideal access to the MBTA Red Line and Commuter Rail. The properties are also along several MBTA bus routes, giving residents easy access throughout Cambridge and Boston region.



PRIME LOCATION

Rich in history and culture, Cambridge is a vibrant city (pop. 119,000) that is a global innovation hub and center of higher education. Located across the Charles River from Boston and well-served by Logan International Airport, Cambridge is an economic engine for the Northeast region. The city attracts visitors and students from all over the world, and its residents are highly educated and diverse. The City of Cambridge's AAA bond rating and \$750 million annual operating budget give it the ability to offer excellent municipal services and to invest in infrastructure improvements. 1826 & 1840 Massachusetts Avenue. presents investors the opportunity to penetrate one of the nation's most highly sought-after real estate markets.



FAVORABLE ZONING FOR DENSE AFFORDABLE HOUSING

With recent updates to Cambridge's housing laws, 1826 & 1840 Massachusetts Avenue greatly benefit from their location within one of the city's affordable housing overlays (AHO). In the past few years, the City Council has made changes such as eliminating minimum parking requirements for new buildings. Most recently, the updated policy allows projects that are comprised 100% of affordable units to be as tall as 15 stories in the city's major squares, and projects as tall as 12 stories on certain corridors, such as Massachusetts Avenue.



AMENITY RICH NEIGHBORHOOD

There is no shortage of retail and dining options surrounding 1826 & 1840 Massachusetts Avenue. Their location within Porter Square offers access to a mix of larger national chains such as Target, CVS and Star Market and smaller, local boutiques and shops. Cambridge is also a foodie paradise, offering a variety of cultures and cuisines for all to enjoy. The properties' proximity to the MBTA's Red Line and Commuter Rail also provides easy access to other Cambridge neighborhoods and downtown Boston.






EXCELLENT EMPLOYMENT ACCESS

play

Cambridge is home to some of the Commonwealth's most prominent employers including Takeda Pharmaceuticals, Google, Biogen and Hubspot. There are 11 hospitals and numerous universities and world-renowned research institutions employing thousands of individuals in the area. Many of these employment opportunities are within a walking distance of 1826 & 1840 Massachusetts Avenue. with others only a short train, bus, bike, or car ride away. With its convenient access to public transportation, residents of Cambridge can also take advantage of the variety of companies located in Boston and other suburbs.



PROPERTY OVERVIEW

Address	1826 Massachusetts Avenue		
Lot Area	12,019 SF		
Utilities	Water - City of Cambridge Sewer - City of Cambridge Electric/Gas - Eversource		
Parking Spaces	40		
Map-Lot	177-55		
Assessed Value	\$687,500		
Taxes Due*	\$4,070		

Address	1840 Massachusetts Avenue	
Lot Area	13,258 SF	
Utilities	Water - City of Cambridge Sewer - City of Cambridge Electric/Gas - Eversource	
Parking Spaces	43	
Map-Lot	177-79	
Assessed Value	\$866,900	
Taxes Due*	\$5,132	

*Cambridge FY23 Mill Rate: \$5.92/\$1,000.

ZONING OVERVIEW

Zoning District: Allowed Uses:	Business C (BC) <i>Residential:</i> -Multifamily -Townhouse Development -Hotel -Lodging House	No warranty or representation, express or implied, is made as to any of the zoning or other information provided herein. Prospective buyers must com- plete their own diligence as to all matters, including relating to zoning, permitting, develop-
Dimensional Regulations:		ment rights and suitability of the property for intended use.
Max. FAR (Residential)	2.0	
Min. Lot Area/DU	500 sqft	
Max. Height	55 ft	
Min. Set Back (Rear)	20 ft	
Zoning Overlay Districts	Basement Housing, Massachusetts Avenue, Lesley Porte	r

SELLER DISCLOSURE

1826 & 1840 Mass. Ave., Cambridge, MA

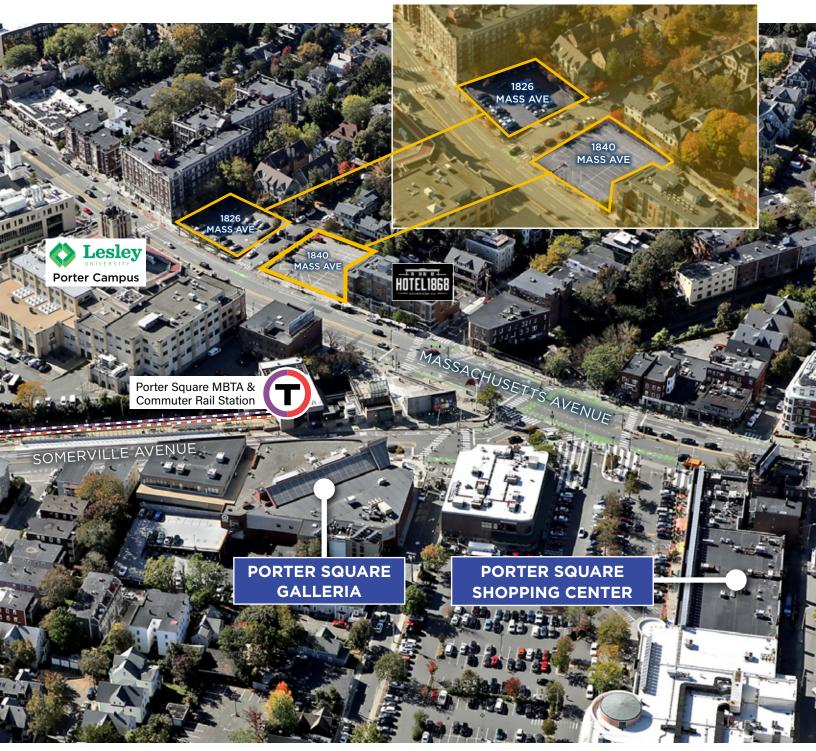
1) The sale will exclude any rights under a certain easement agreement allowing Lesley University to park vehicles on neighboring property (at 1868 Massachusetts Avenue).

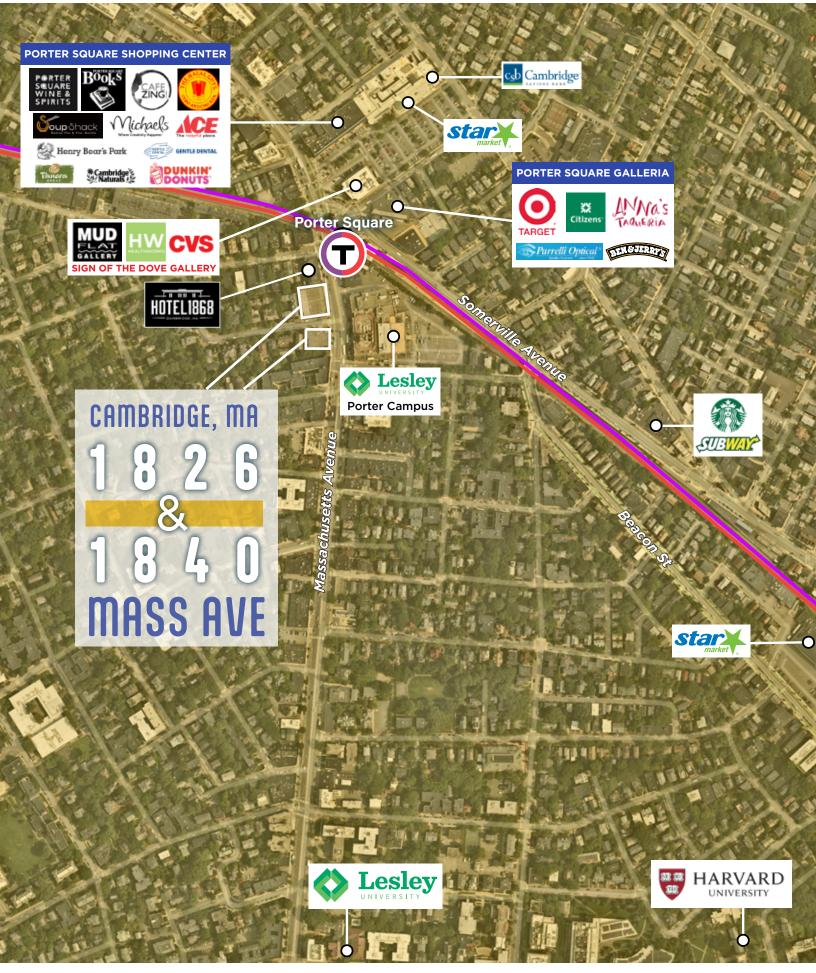
2) In light of the city's recent elimination of parking requirements for new construction, Seller may require a zoning contingency to review Seller's parking requirements.



PORTER SQUARE

Porter Square is a flourishing neighborhood in Cambridge and Somerville, Massachusetts. Its ease of access to Boston via the MBTA Red Line and the Commuter Fitchburg Line as well as its proximity to several colleges and universities in Cambridge draws young professionals and students to the area. Porter Square is also known for its vibrant shopping and food scene, particularly Japanese cuisine and the local center of commerce, the Porter Square Shopping Center.





LOGAN AIRPORT



CHARLESTOWN

ree

SOMERVILLE



T

Porter Square MBTA & Commuter Rail Station

Ne

Beacon

Jer

e

ome

Aerial by lesvants.com

BOSTON

KENDALL SQUARE



-11



HARVARD SQUARE

CAMBRIDGE



Massachusetts Avenue







CONTACT US

MULTI-FAMILY ADVISORY TEAM

CHRISTOPHER SOWER Executive Managing Director (617) 816-5257 chris.sower@cushwake.com

KEVIN JONES Senior Financial Analyst (508) 314-4452 kevin.jones1@cushwake.com JOHN FLAHERTY Director (617) 997-1557 john.flaherty@cushwake.com

MARY VANNATTA Brokerage Specialist (617) 204 4108 mary.vannatta@cushwake.com BRUCE LUSA Senior Director (617) 448-6308 bruce.lusa@cushwake.com

JULIE REGAN Senior Graphic Designer (617) 204 4105 julie.regan@cushwake.com



JONATHAN BRYANT

Senior Director (508) 505-0832 jonathan.bryant@cushwake.com

©2024 Cushman & Wakefield. All rights reserved. The information contained in this communication is strictly confidential. This information has been obtained from sources believed to be reliable but has not been verified. No warranty or representation, express or implied, is made as to the condition of the property (or properties) referenced herein or as to the accuracy or completeness of the information contained herein, and same is submitted subject to errors, omissions, change of price, rental or other conditions, withdrawal without notice, and to any special listing conditions imposed by the property owner(s). Any projections, opinions or estimates are subject to uncertainty and do not signify current or future property performance.